


7.5W SERIES







MAIN FEATURES:

- 7.5W Small Compact Size PCB Mount
- Operating Altitude Up To 5000 meter
- Output Range: 3.3VDC 24VDC
- Input Range: 85VAC 265VAC/47 63Hz Or 120VDC 370VDC
- Very Low Standby Power Consumption < 0.15W
- Better Energetic Efficiency: Meets Requirements Of Energy Star And EC Code Of Conduct
- Encapsulated Design And Same Footprint As an EI38 Transformer: Upgrade Your Application Without a Redesign Of PCB
- Safety: Meer All Requirements Of IEC/EN61558-2-
- 16, IEC/EN60335-1, IEC/EN62368-1, UL60950-1, CAN/CSA C22.2 No. 60950-1-07, CE, VDE, ENEC Mark
- Materials: Uses UL 94-V0 Plastic And Resin
- EMC: Conducted and Radiated Emissions conform to EN55032, EN55014 And FCC Part 15, CLASS B, IEC/N61000-3-2 CLASS A, EN61000-3-3
- Immunity Conforms To EN61000-4-2, IEC/EN61000-4-3, EN61000-4-4 EN61000-4-5, EN61000-4-6, EN610004-11











DATA SHEET

Part No	Power Rating Watts	Output Voltage (VDC)	Output Current (mA)	Ambient Temp. (℃)	Efficiency Typical	Input Range
47206	7.5	3.3	2270	50	>74%@230VAC	
47200	7.5	5.0	1500	70	>75%@230VAC	
47201	7.5	9.0	830	70	>80%@230VAC	
47202	7.5	12	625	70	>80%@230VAC	85VAC-265VAC (120VDC-370VDC)
47203	7.5	15	500	70	>80%@230VAC	(120000-370000)
47204	7.5	18	420	70	>81%@230VAC	
47205	7.5	24	310	70	>82%@230VAC	

Note: Other output voltages are available upon request.

The information contained in this document is subject to change without notice.



7.5W SERIES

Model: 7.5 Watt		Specifications	
AC Input Characteristics	Rated AC input Voltage	100~240Vac or 140VDC-340VDC	
	AC Input Voltage Range	85~265Vac or 120VDC-370VDC	
	AC Input Frequency Range	47Hz~63Hz	
	Rated AC Input Frequency	50/60Hz	
	Input Current	0.3A Max@85Vac~265Vac, at full load	
	Standby Power	0.15W Max(Meets Requirements Of Energy Star And EC Code Of Conduct)	
	Output Voltage Accuracy	± 2% (5V,9V,12V,15V,18V,24V Types) ± 3%(3.3V Type)	
	Output Voltage Line Regulation	± 0.5%	
	Output Voltage Load Regulation	± 1%(5V,9V,12V,15V,18V,24V Types) ± 3%(3.3V Type)	
	Ripple & Noise	Max 180mVp-p@ Rated AC input, at nominal line (The measuring will be terminated with a 47uF AL E-Cap and a 0.1uF Ceramic-Cap. An oscilloscope set at 20MHz bandwidth)	
DC Output Characteristics	Dynamic Response	The output voltage shall not exceed ±10% rated output voltage @ 50%←→100% Load change, 1A/uS, 1KHz 50% duty cycle	
	Hold Up Time	5mS min@ 100Vac ~240Vac, DC output with full load	
	Turn On Delay	3S max @ 85Vac~265Vac input and DC output with full load	
	Rise Time	50ms max @ 85Vac~265Vac input and DC output with full load	
	Overshoot	The output voltage shall not exceed +10% rated output voltage @ Power on and 85Vac~265Vac input, and DC with full load	
	Undershoot	The output voltage shall not exceed -10% rated output voltage @ Power off and 85Vac~265Vac input and DC output with full load	



7.5W SERIES

Power Supplies

		• •		
	Efficiency	See table (Meets Requirements Of Energy Star And EC Code Of Conduct)		
Protection Characteristics	Over Current Protection	The power supply shall automatically protect against over current. The power supply shall auto-recover normal operation after the fault condition is removed. No excessive heat, odour, or plastic deformation shall occur with no safety hazard during the fault		
	Output Short Circuit Protection	The power supply shall withstand a continuous output short without damage in 24 hours; The short may be applied before power on, or after power on; The power supply shall resume normal operation after the short is removed, no excessive heat, odour, or plastic deformation shall occur with no safety hazard		
Environmental	Operation Temperature	-20°C ~+ (see table)		
	Operation Humidity	10~ 90% RH(No Condensing) @ full load		
	Storage Temperature	-10°C to +35°C		
	Storage Humidity	< 75%RH		
	Cooling Method	Ordinary or thermostat		
Safety & EMC Requirement	Dielectric Strength	Primary to Secondary: 4000Vac 5mA, 3 secs.		
	Radiation	Meets EN55032,EN55014,FCC part 15, Class B. under 3dB margin		
	Conduction	Meets EN55032,EN55014, FCC part 15,Class B. under 3dB margin		
	Harmonic Current Disturbance	Meets IEC/EN61000-3-2:2019, Class A		
	Voltage Fluctuation And Flicker	Meets EN61000-3-3:2013		
	Electrostatic Discharge	Meets EN61000-4-2:2009 Contact Discharge ±4KV,Air Discharge ±8KV		
	RF Field Strength Susceptibility	Meets IEC/EN61000-4-3:2019		
	Electrical Fast Transient	Meets EN61000-4-4:2012, ±4KV		



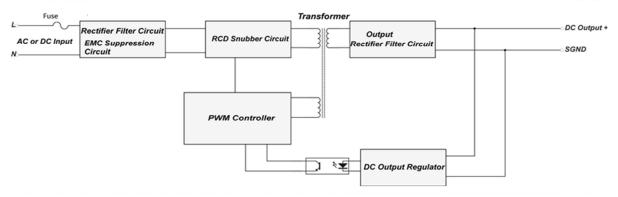
7.5W SERIES

Safety & EMC Requirement Reliability	Lightning Surge	Meets EN61000-4-5:2014,+2KV (line to line) Note: surge level can be extended to 6KV with an external circuit – please refer to Myrra's website and catalogue for MYRRA SMPS application notes	
	Conducted Susceptibility	Meets EN61000-4-6:2014	
	Voltage Dips And Interruptions	Meets EN61000-4-11:2004	
	Safety Standards	Meets all requirements of: UL60950-1,CAN/CSA C22.2 No.60950-1-07, IEC/EN62368-1, IEC/EN61558-2-16, IEC/EN60335-1, CE,VDE,ENEC Mark UL certificate No.E345767 VDE certificate No.40041563	
	MTBF	>200K Hours @230VAC input at max operation temperature; >550K Hours @230VAC input at 25deg.C Calculated in accordance with MIL-HDBK-217-F2	
Requirement	Burn-In Test	The unit shall be burned in for 2° 5hours under 230Vac input and DC with full load at an ambient temperature of 30°45 degrees C	
Net Weight	Approximately 56 grams per product unit		
Guarantee	This product is in accordance with the European RoHS & REACH directives		

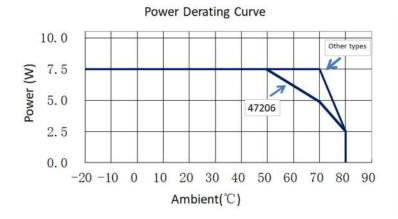


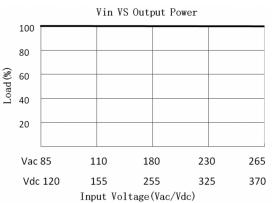
SCHEMATIC

Power Supplies



DERATING GRAPH





DIMENSIONS AND PINOUT 4 PINS

PRI:

Pins 1-5: AC or DC Input

SEC

Pin 7: DC Output +V

Pin 9: DC Output 0V

