
High Accuracy Family



NEW 5W SERIES







MAIN FEATURES:

- 2W to 5W Small Compact Size PCB Mount
- Operating Altitude Up To 5000m
- Output Range: 3.3VDC 30VDC
- Input Range: 85VAC 265VAC/47 63Hz Or 120VDC 370VDC
- Very Low Standby Power Consumption < 0.1W
- Better Energetic Efficiency: Meets Requirements Of Energy Star And **EC Code Of Conduct**
- **Encapsulated Design And Same Footprint As an EI30 Transformer:** Upgrade Your Application Without a Redesign Of PCB
- Safety: Meets All Requirements of IEC/EN61558-2-16, IEC/EN60335-1,IEC/EN62368-1,UL62368-1,CSA C22.2 No.62368-1-14, CE,VDE,ENEC,UKCA
- Materials: Uses UL 94-V0 Plastic And Resin
- EMC: Conducted And Radiated Emissions Conform To EN55032, FCC Part 15, CLASS B, EN/IEC61000-3-2 CLASS A, EN61000-3-3,
- Immunity Conforms To EN61000-4-2, EN/IEC61000-4-3, EN61000-4-4, EN61000-4-5,EN61000-4-6,EN61000-4-8,EN610004-11

DATA SHEET



Part No	Power Rating Watts	Output Voltage (VDC)	Output Current (mA)	Ambient Temp. (℃)	Efficiency Typical	Input Range
49033C	5.0	3.3	1500	50	>71%@230VAC	
	2.75		830	70		
	2.0		610	80		
49050C	5.0	5.0	1000	60	>72%@230VAC	
	3.0		600	70		
	2.0		400	85	>70%@230VAC	
49090C	5.0	9.0	560	60	>75%@230VAC	
	3.0		330	70		
	2.0		220	85	>73%@230VAC	
49120C	5.0	12	420	60	>76%@230VAC	
	3.0		250	70		
	2.0		170	85	>74%@230VAC	85VAC-265VAC
49150C	5.0	15	330	60	>77%@230VAC	(120VDC-370VDC)
	3.0		200	70		
	2.0		130	85	>74%@230VAC	
49180C	5.0	18	280	60	>78%@230VAC	
	3.0		170	70	77070@230VAC	
	2.0		110	85	>76%@230VAC	
49240C	5.0	24	210	60	>80%@230VAC	
	3.0		125	70		
	2.0		84	85	>76%@230VAC	
49300C	5.0	30	167	60	>80%@230VAC	
	3.0		100	70		
	2.0		67	85	>76%@230VAC	

Note: Other output voltages are available upon request.

Please refer to MYRRA's website and catalogue for MYRRA SMPS application notes. The information contained in this document is subject to change without notice.

High Accuracy Family



New 5W SERIES

Model: 10 Watt		Specifications	
AC Input Characteristics	Rated AC input Voltage	100~240Vac or 140VDC-340VDC	
	AC Input Voltage Range	85~265Vac or 120VDC-370VDC	
	AC Input Frequency Range	47Hz~63Hz	
	Rated AC Input Frequency	50/60Hz	
	Input Current	0.2A Max@85Vac~265Vac, at full load	
	Standby Power	0.1W Max(Meets Requirements Of Energy Star And EC Code Of Conduct)	
	Output Voltage Accuracy	± 2%	
	Output Voltage Line Regulation	± 0.5%	
	Output Voltage Load Regulation	± 2%	
	Ripple & Noise	Max 180mVp-p@ Rated AC input, at nominal line (The measuring will be terminated with a 47uF AL E-Cap and a 0.1uF Ceramic-Cap. An oscilloscope set at 20MHz bandwidth)	
DC Output Characteristics	Dynamic Response	The output voltage shall not exceed ±10% rated output voltage @ 50%←→100% Load change, 1A/uS, 1KHz 50% duty cycle	
	Hold Up Time	5mS min@ 100Vac ~240Vac, DC output with full load	
	Turn On Delay	3S max @ 85Vac~265Vac input and DC output with full load	
	Rise Time	50ms max @ 85Vac~265Vac input and DC output with full load	
	Overshoot	The output voltage shall not exceed +10% rated output voltage @ Power on and 85Vac~265Vac input, and DC with full load	
	Undershoot	The output voltage shall not exceed -10% rated output voltage @ Power off and 85Vac~265Vac input and DC output with full load	

High Accuracy Family



New 5W SERIES

Power Supplies

		rower supplies		
	Efficiency	See table (Meets Requirements Of Energy Star And EC Code Of Conduct)		
Protection Characteristics	Over Current Protection	The power supply shall automatically protect against over current. The power supply shall auto-recover normal operation after the fault condition is removed. No excessive heat, odour, or plastic deformation shall occur with no safety hazard during the fault		
	Output Short Circuit Protection	The power supply shall withstand a continuous output short without damage in 24 hours; The short may be applied before power on, or after power on; The power supply shall resume normal operation after the short is removed, no excessive heat, odour, or plastic deformation shall occur with no safety hazard		
Environmental	Operation Temperature	-25°C ~+85°C (see table)		
	Operation Humidity	10~ 90% RH(No Condensing) @ DC with full load		
	Storage Temperature	-10°C to +35°C		
	Storage Humidity	< 75%RH		
	Cooling Method	Ordinary or thermostat		
Safety & EMC Requirement	Dielectric Strength	Primary to Secondary: 4000Vac 5mA, 3 secs.		
	Radiation	Meets EN55032, FCC part 15, Class B		
	Conduction	Meets EN55032, FCC part 15,Class B		
	Harmonic Current Disturbance	Meets EN/IEC61000-3-2:2019, Class A		
	Voltage Fluctuation And Flicker	Meets EN61000-3-3:2013		
	Electrostatic Discharge	Meets EN61000-4-2:2009 Contact Discharge ±4KV,Air Discharge ±8KV		
	RF Field Strength Susceptibility	Meets EN/IEC61000-4-3:2019		
	Electrical Fast Transient	Meets EN61000-4-4:2012, ±1KV		

Please refer to MYRRA's website and catalogue for MYRRA SMPS application notes.

www.myrra.com

The information contained in this document is subject to change without notice.

www.mvrra-powersupplies.com contact us : contact@mvrra.com

High Accuracy Family



New 5W SERIES

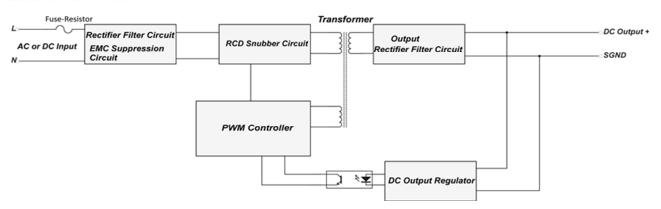
Safety & EMC Requirement	Lightning Surge	Meets EN61000-4-5:2014,+1KV (line to line) Note: surge level can be extended to 6KV with an external circuit – please refer to Myrra's website and catalogue for MYRRA SMPS application notes	
	Conducted Susceptibility	MeetsEN61000-4-6:2014	
	Power Frequency Magnetic Field Susceptibility Test	Meets EN61000-4-8:2010	
	Voltage Dips And Interruptions	MeetsEN61000-4-11:2004	
	Safety Standards	Meets all requirements of: UL62368-1,CSA C22.2 NO.62368-1-14, IEC/EC62368-1 IEC/EN60335-1 IEC/EN61558-2-16 VDE certificate No.40053361 UL certificate No.E345767 CE,VDE,ENEC,UKCA Mark	
Reliability Requirement	МТВГ	>200K Hours @230VAC input at max operation temperature; >550K Hours @230VAC input at 25deg.C Calculated in accordance with MIL-HDBK-217-F2	
	Burn-In Test	The unit shall be burned in for 2° 5hours under 230Vac input and DC with full load at an ambient temperature of 30°45 degrees C	
Net Weight	Approximately 30grams per product unit		
Guarantee	This product is in accordance with the European RoHS & REACH directives		

High Accuracy Family

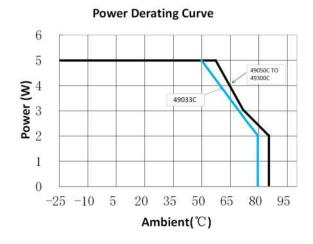


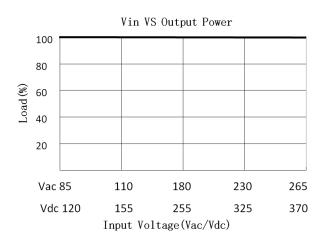
SCHEMATIC

Power Supplies



DERATING GRAPH





DIMENSIONS AND PINOUT 4 PINS

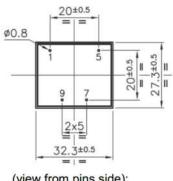
PRI:

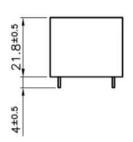
Pins 1-5: AC or DC Input

SEC

Pin 7: DC Output +V

Pin 9: DC Output 0V





(view from pins side):